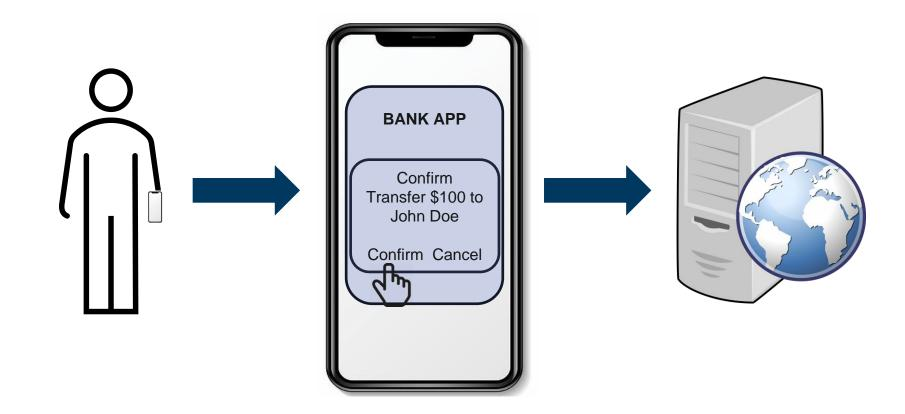
# SARA:

## **Secure Android Remote Authorization**

Abdullah Imran, Habiba Farrukh, Muhammad Ibrahim, Z. Berkay Celik, Antonio Bianchi Purdue University

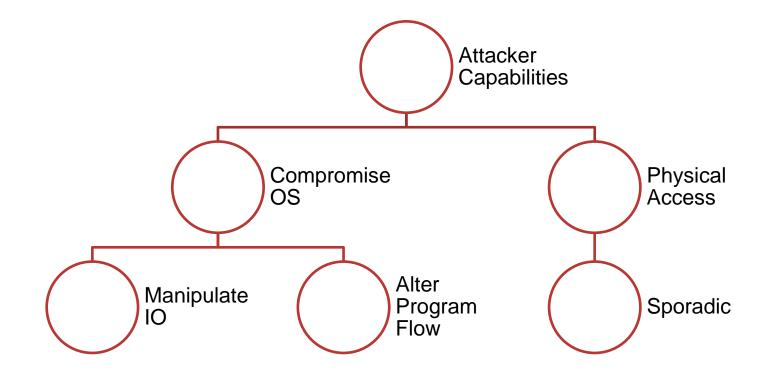


#### Mobile Devices in Authorization Schemes



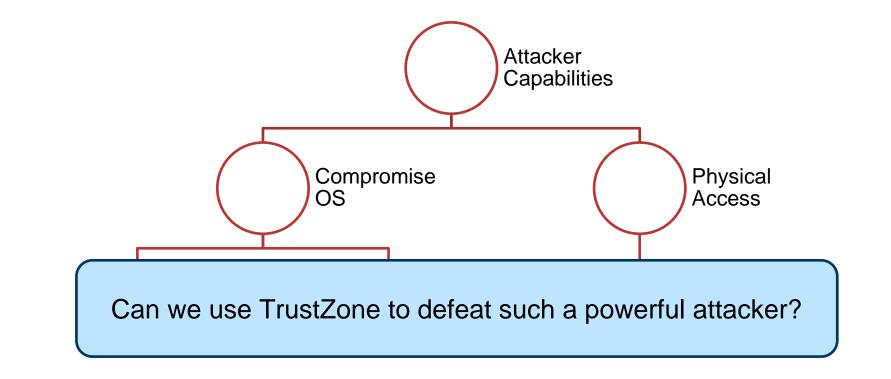


#### **Threat Model**





#### **Threat Model**

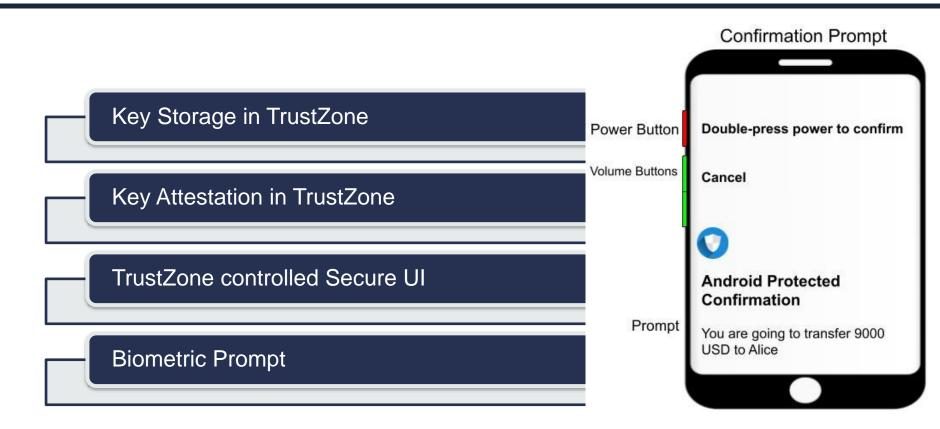








#### Existing APIs in Android





#### Existing APIs in Android











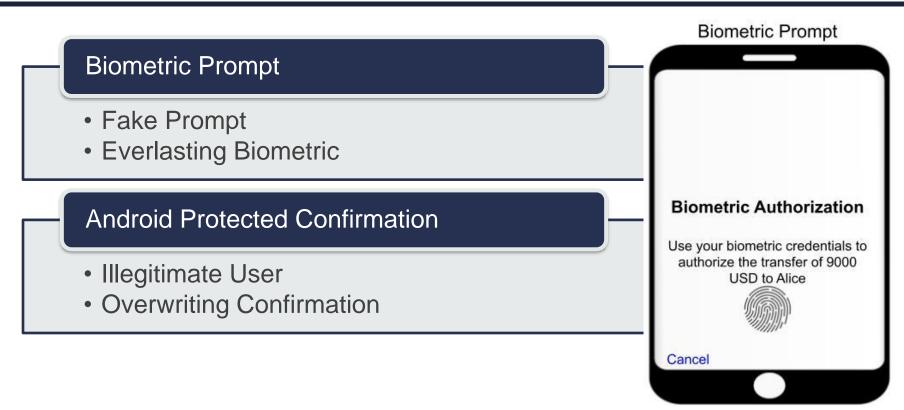


- Fake Prompt
- Everlasting Biometric

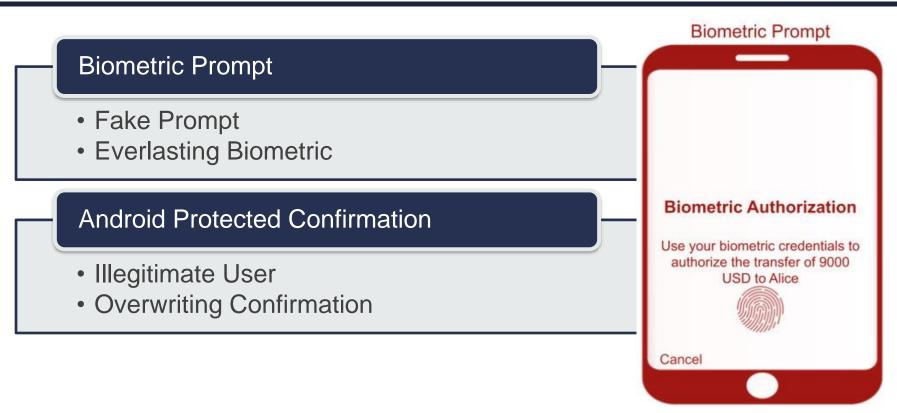
Android Protected Confirmation

- Illegitimate User
- Overwriting Confirmation

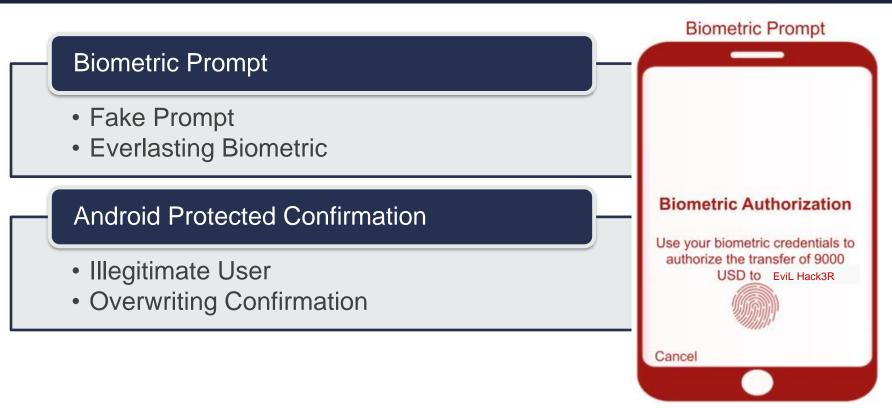
















- Fake Prompt
- Everlasting Biometric

Android Protected Confirmation

- Illegitimate User
- Overwriting Confirmation



## Goals

Usability Goals Easy to use for developersUse existing Android APIs

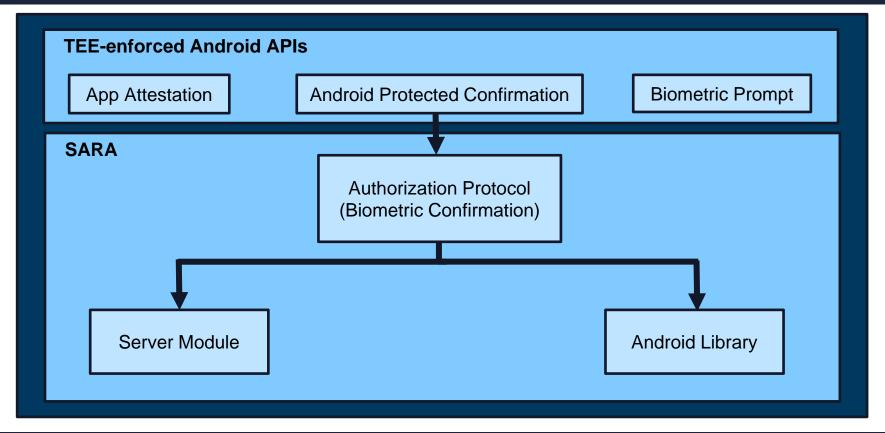
#### OS Compromise

- TEE Usage
- Key Attestation
- User Awareness
- Server Verification
- Physical Attacks
  - User Awareness
  - Physical Authorization

Security Goals

PurSec Lab

#### SARA's Architecture





#### SARA's Process The User's Experience

Enable authorization -> One time only process

Keypair generation and Attestation

Authorize Action

**Biometric Prompt Displayed** 

User provides biometric input (i.e., fingerprint)

Prompt gets signed upon user's valid biometric input

**Confirmation Prompt Displayed** 

User sees Android Protected Confirmation Prompt

User presses hardware button to accept prompt

Second signature takes place and sent to server for verification

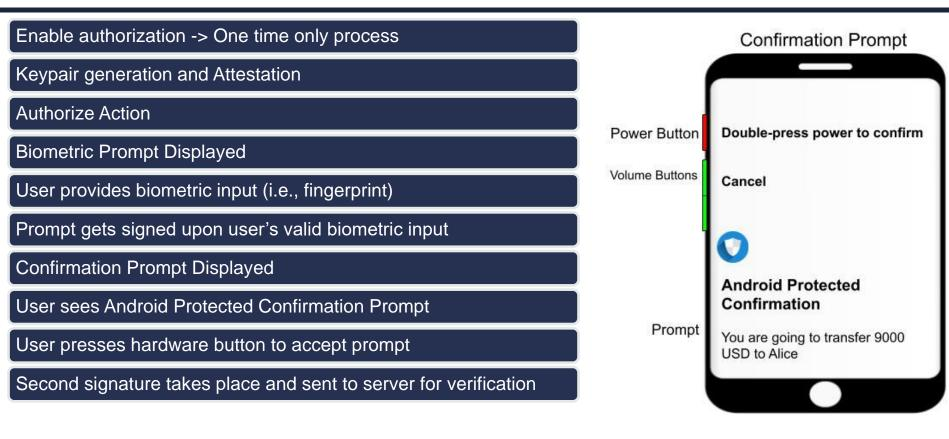


#### SARA's Process The User's Experience

Enable authorization -> One time only process **Biometric Prompt** Keypair generation and Attestation **Authorize Action Biometric Prompt Displayed** User provides biometric input (i.e., fingerprint) **Biometric Authorization** Prompt gets signed upon user's valid biometric input Use your biometric credentials to **Confirmation Prompt Displayed** authorize the transfer of 9000 USD to Alice User sees Android Protected Confirmation Prompt User presses hardware button to accept prompt Cancel Second signature takes place and sent to server for verification



#### SARA's Process The User's Experience





#### SARA's Process The Developer's Experience







#### SARA's Security Evaluation



• Modeled alternate protocols in ProVerif to show the possible attacks on them due to their limitations



# User Study

#### Comparison between Native API and SARA's API

#### Two identical tasks divided into 3 subtasks each

#### Answers to two questions:

- Does using SARA make it easier for developers to use Android's TEE-enforced APIs?
- How long does it take for a developer to learn how to use SARA?



| Completed after 105 minutes  | Native Task | Library Task |
|--|-------------|--------------|
| Subtask-1: Successfully created a keypair(s) with the requisite properties | 0/14        | 14/14        |
| Subtask-2: Successfully created the confirmation and biometric prompts     | 0/14        | 14/14        |
| Subtask-3: Successfully attested the keypair(s) on the server              | 0/14        | 14/14        |

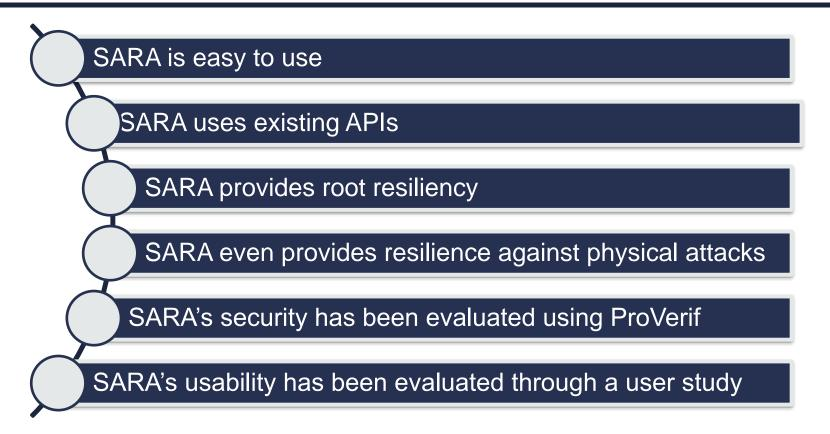


## **Evaluation Survey Summary**

|                     | SARA  | Native API |
|---------------------|-------|------------|
| Positive Experience | 93%   | 0%         |
| Preference of Usage | 100%  | 0%         |
| SUS Score           | 95.18 | 11.61      |



#### Conclusion





# THANK YOU!!!

## Any Questions?

https://github.com/purseclab/SARA-Secure-Android-Remote-Authorization imran8@purdue.edu

