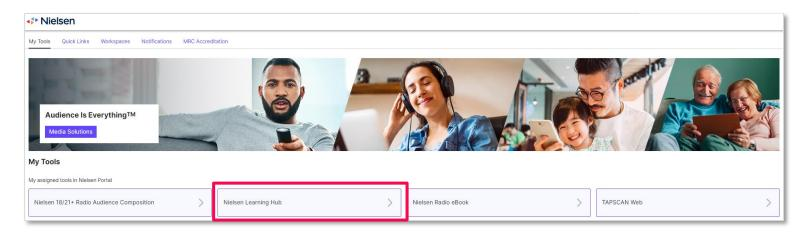


Nielsen Learning Hub

Client Training Guide

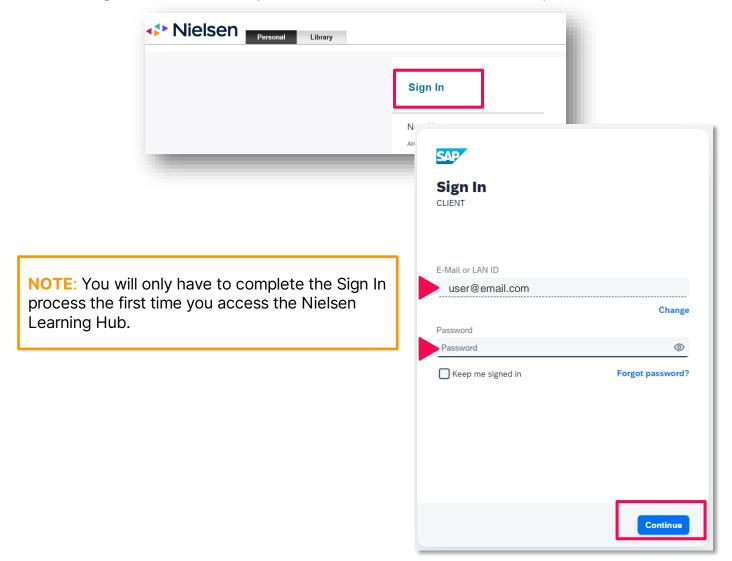
Nielsen Learning Hub

Log in to your Nielsen Portal and select the Nielsen Learning Hub tile.



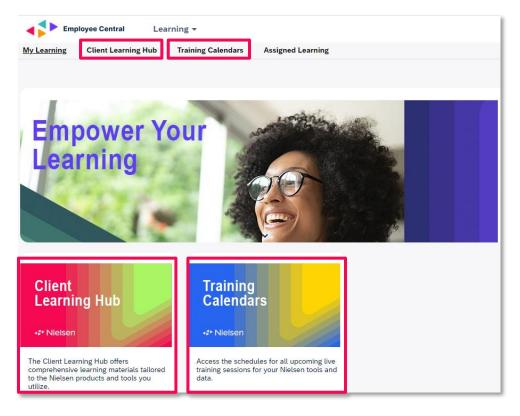
For clients without Portal access, please use THIS LINK.

▶ Click the **Sign In** link, then enter your Nielsen Portal e-mail address and password. Click **Continue.**



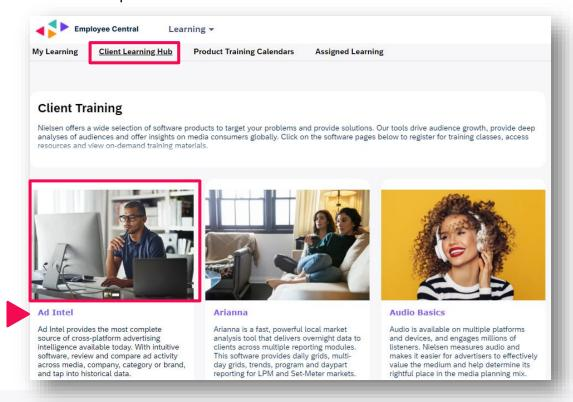
Learning Hub & Training Calendars

Select either the Client Learning Hub or the Training Calendar by clicking on the tiles or the links at the top of the page.



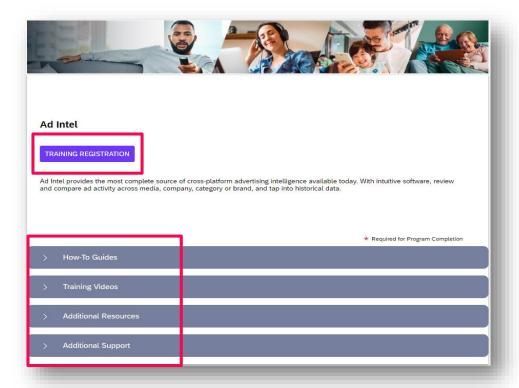
Client Learning Hub

Sections will appear for each product to which a client/user has access. Clicking on any tile will direct to all learning materials for that product.



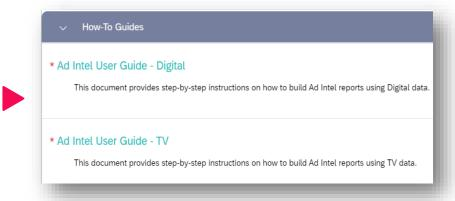
Product Learning Pages

Click the training section header to access the material lists.



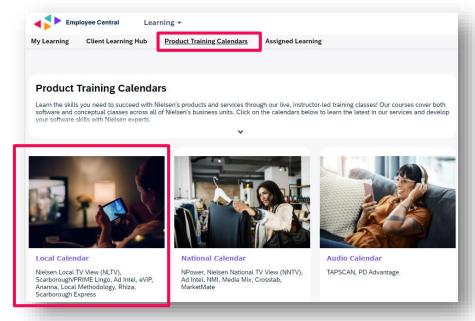
NOTE: The Training Registration button will direct to the appropriate training registration pages.

Click the content link (teal) to open materials. (i.e. Ad Intel User Guide – TV)



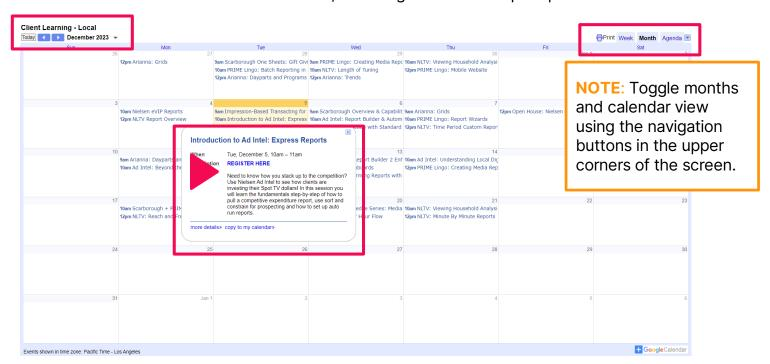
Product Training Calendars

Click the training calendar tile for the desired application or content.



The selected product training calendar will appear. Click the title of the desired class.

Click REGISTER HERE to enroll in the class, following the onscreen prompts.



Additional Support

For questions about the Learning Hub, please contact learning@nielsen.com.

For technical support with the Nielsen Portal, please contact: prodhelpline@nielsen.com or 1-800-423-4511.

